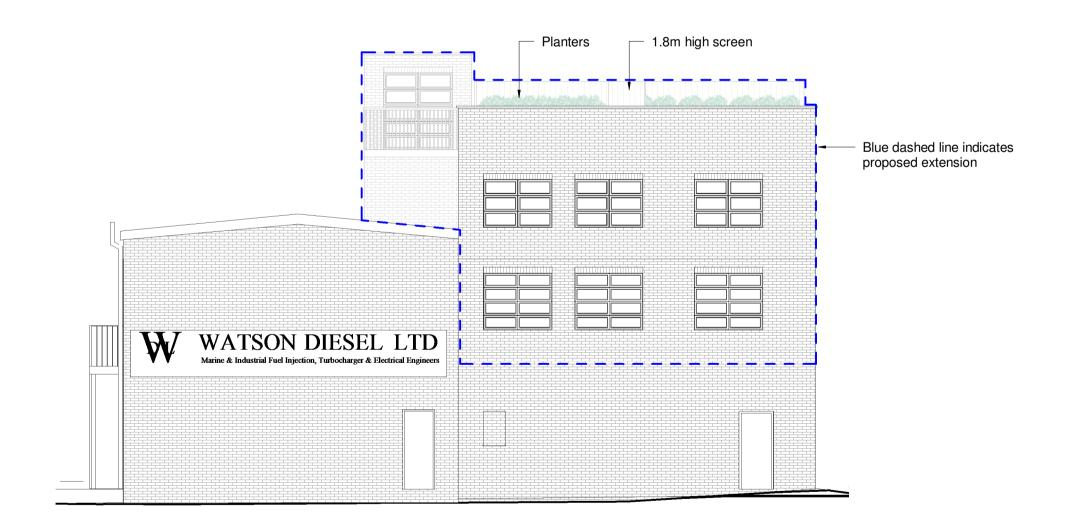
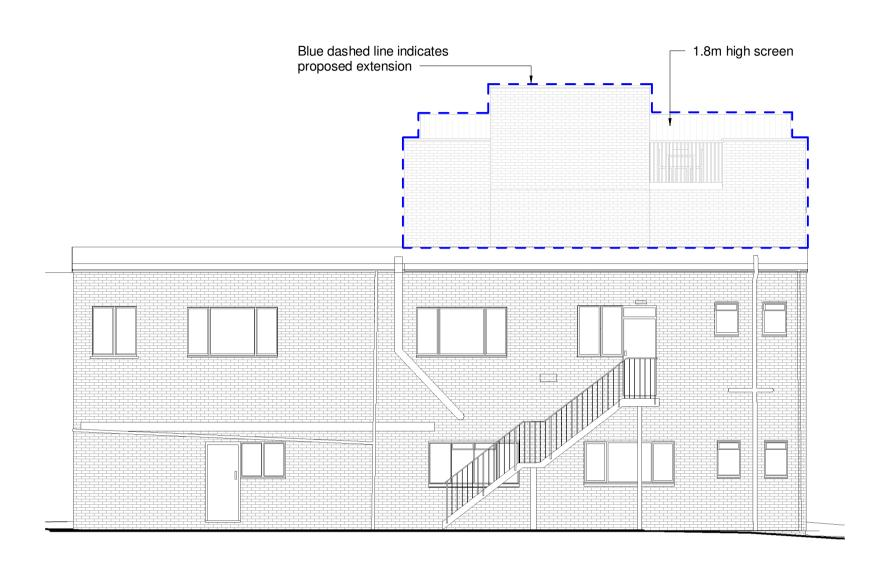


1 Proposed Front Elevation
1:100



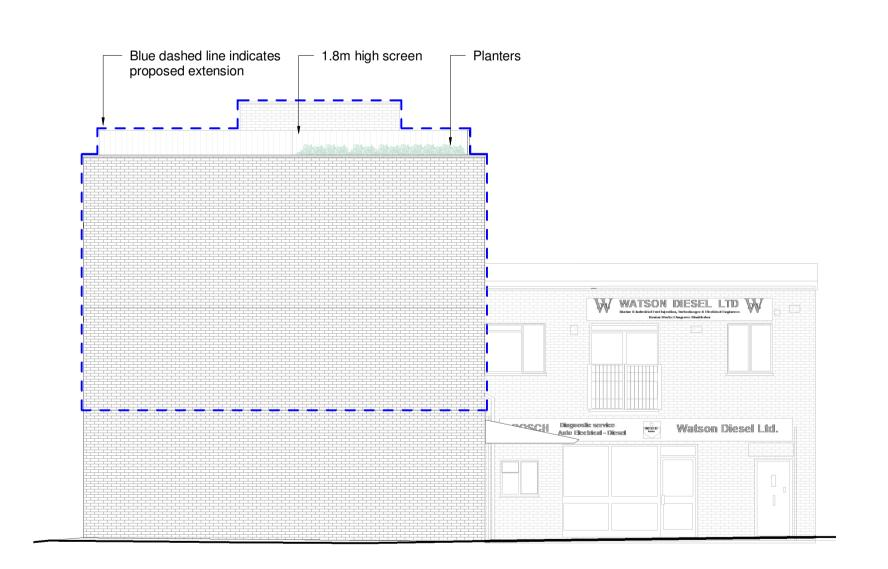
Proposed Rear (Railway) Elevation

1:100



Proposed Flank Elevation 1

1:100



4 Proposed Flank Elevation 2

## Do not scale from this drawing

© Brookes Architects Limited (BAL), all rights reserved.

compared with the original.

This drawing has been prepared for the use of BAL's client specifically for the site titled below. It may not be used, modified, reproduced or relied upon by third parties.

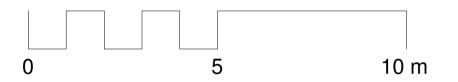
Do not scale from this drawing. All dimensions are to be verified on site prior to construction. Responsibility for the reproduction of this drawing lies with the recipient to check that all information has been replicated in full when

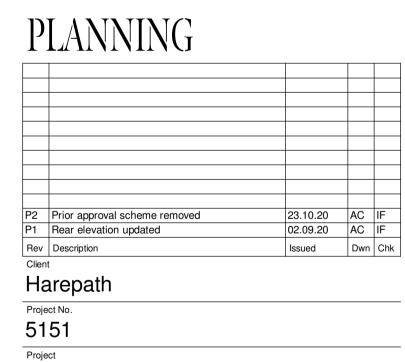
This drawing must be read in conjunction with all other relevant consultants' information.

Any discrepancies and/or ambiguities within this drawing, or between it and information given elsewhere, must be reported immediately to BAL for clarification before proceeding.

All works are to be carried out in accordance with current British Standards, Building Regulations and relevant Codes of Practice.

Refer to the Construction (Design and Management) documentation where applicable. It is assumed that all works will be carried out by a competent contractor working, where necessary, to an approved method statement.





Watson Diesel Elm Grove, SW19 4HE

Proposed Elevations



BrookesArchitects

Upstairs at The Grange Bank Lane, London SW15 5JT T 020 8487 1223

5151-BAL-XX-ZZ-DR-A-07-0012 P2

This page is intentionally left blanl